



SWIFT'S **ONLY** SPECIAL EDITION MOTORHOMES

# 2024 RANGE









YOMGER \*\*\*

The award-winning Swift Voyager has an enhanced specification for the 2024 season. Already Swift's best-selling motorhome range, the Voyager now has front cab pleated blinds, external BBQ point, external 230v socket, an external cold water shower and new folding travel cup holders as standard. In addition to this our Exclusive 'Xtra' package worth over £1,800 is included in the price, making the Swift Voyager Xtra even better value.

The perfect combination of Ford's drivability and Swiff's new smart lounge which turns luxury lounge sofas into approved travel seats when needed, giving you the best of both worlds. Available in five best selling layouts.

For additional features visit **www.lowdhams.com** 











# **VOYAGER XTRA PACK HIGHLIGHTS**



Unique exterior graphics



Upgraded luxury upholstery



Microwave oven



Cab carpets Built in Wi-FI





## **KEY ADDITIONAL HIGHLIGHTS:**

#### Ford cab

Ford Transit Skeletal chassis with Euro 6D 155bhp, 2.0 litre TDCi EcoBlue engine with 6-speed manual gearbox with an option to upgrade to a 155bhp automatic.

#### **External amenities**

External cold water shower point, external 230v socket and external BBQ point. Plus streamlined, lightweight 100W solar panel and regulator for offgrid adventures.

#### Garage

Rear garage with lighting, heating and sockets, with access doors on both sides (except 564).

#### **Dashboard display**

Dashboard including 9" touchsceen display, DAB radio with Apple Carplay<sup>TM</sup> / Android Auto<sup>TM</sup>, USB and Bluetooth, cab air conditioning, cruise control, reversing camera and more.

## **Aguti travelling seats**

Fold down Aguti travelling seats that transform into a front parallel lounge. Travelling seats are fitted with ISOfix and cup holders.

## Fully equipped kitchen

Fully equipped kitchen with Thetford oven and grill, three burner gas hob, an electric hotplate and a Dometic (Series 10) 133 litre, dual hinged fridge with freezer compartment.

## Easy access storage

Spring-assisted lounge seats and bed tops for easy storage access (except travelling seats).

### **Spacious washroom**

Spacious washroom design with a separate shower cubicle and toilet (except 574).

#### **Power shower**

Ecocamel Jetstorm showerhead for a powerful shower that uses less water, plus shower duck board.

### Comfortable sleeping

Exclusive Duvalay Duvalite Alto mattress, which includes a platinum support layer and reflex foam for superior durability, while memory fibre increases airflow for a more comfortable sleep (fixed and drop down beds).

## **Truma heating**

Dual fuel Truma combi boiler for excellent heating efficiency and meeting Grade 3 year-round comfort.

For additional features visit www.lowdhams.com



The all-new Swiff Hi-Style Xtra has been totally reimagined for the 2024 season. Moving up a gear and featuring a good number of highlights from Swift's flagship ranges, the Hi-Style Xtra has now arrived in the Premier League. This stunning range of motorhomes is exclusive to Lowdhams and is available in four best-selling layouts, all featuring the 'Xtra' pack worth over £8,000 and included in the price.

The new Hi-Style Xtra comes with luxury as standard with the introduction of the Alde central heating system, external BBQ point, external 230v socket, external cold water shower and new travel cup holders. Not forgetting our exclusive 'Xtra' package which gives you great value for money and makes the all new Hi-Style 'Xtra' special.

For additional features visit

www.lowdhams.com









# HI-STYLE XTRA PACK HIGHLIGHTS



Luxury Ultra-Leather® easy clean soft furnishings



Bi-Xenon headlights with LED daytime running lights



Full digital instrument cluster with high level dash



New 10" touchscreen Screen, DAB Apple Carplay™ / Android Auto™ and motorhome sat nav with steering wheel controls



Automatic cab air conditioning



Built in Wi-Fi

## PLUS:

- Unique exterior graphics
- Lanzarote grey coloured cab with colour coded front bumper
- Black headlight bezels and skid plate
- Exterior 230v socket
- Omnivent (not 640)
- Wardrobe lights

- Swift stepwell light
- Truma Drivesafe Duo gas changeover regulator
- Midi Heki sky light in bedroom
- Rear speakers (not 640)
- LED back-lit drop-down bed and kitchen splashback
- 90L fuel tank

# **KEY ADDITIONAL HIGHLIGHTS:**

#### Fiat cab

Fiat cab with Euro 6D Final 140bhp, 2.2 litre engine with 6-speed manual gearbox with an option to upgrade to a 140bhp automatic.

#### **Reversing camera**

Reversing camera with 7" LCD screen for a smoother parking experience.

#### **External amenities**

External cold water shower point and external BBQ point. Plus 100W solar panel for off-grid adventures.

### Garage

Rear garage with lighting, heating and sockets, with access doors on both sides.

## **Aguti travelling seats**

Fold down Aguti travelling seats that transform into a front parallel lounge Travelling seats are fitted with ISOfix and new cup holders.

## Fully equipped kitchen

Fully equipped kitchen with Thetford oven and grill, three burner gas hob, and electric hotplate, Dometic flatbed microwave and a Dometic (Series 10) 133 litre, dual hinged fridge with freezer compartment. Plus, soft close kitchen drawers.

## **Spacious washroom**

Spacious washroom design including a separate shower cubicle, featuring a shower duck board, an integrated shelf for toiletries and an Ecocamel Jetstorm showerhead for a powerful shower that uses less water.

## Vanity area

Gloss white vanity bowl with upper and lower storage cupboards, mirror and vanity mixer tap.

## **Comfortable sleeping**

Exclusive Duvalay Duvalite Alto mattress, which includes a platinum support layer and reflex foam for superior durability, while memory fibre increases airflow for a more comfortable sleep (fixed and drop down beds).

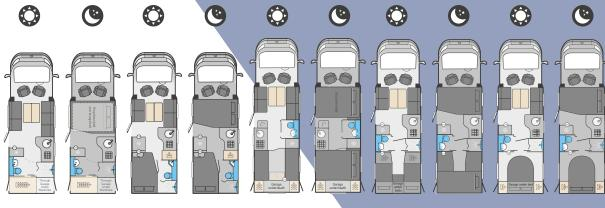
## **Alde heating**

**NEW** Alde dual fuel radiator central heating with zonal control for Grade 3 year-round comfort.

For additional features visit www.lowdhams.com











#### Notes:

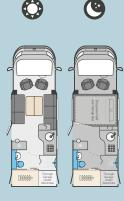
- 1. The Maximum User Payload includes:
- a. the conventional load (this is the allowance for passengers)
- b. essential habitation equipment (items and fluids required for safe and proper functioning of habitation equipment)
- c. optional equipment (items available from the manufacturer over and above the standard specification)
- d. personal effects (those items not covered by the above)
- The Mass in Running Order is the mass of the unladen vehicle including a 75kg allowance for the driver plus engine coolants and 90% of the fuel tank capacity and 1 x 6kg Calor Lite LPG cylinder.
- The MRO is calculated with the fresh water tank empty. If you travel with water in the fresh water tank then the payload will reduce accordingly.
- 4. Please take care to ensure that you have allowed for the masses of all items you intend to carry in the motorhome, e.g. passengers, optional equipment, essential habitation equipment and personal effects, such as clothing, food, pets, bicycles, sailboards, sports equipment etc.
- 5. Warning under no circumstances should the maximum technical permissible laden mass of the motorhome be exceeded.
- 6. Caution When fitting a tow bar, it must meet certain minimum requirements as specified by Type Approval Regulations. The bar will have marked on it the approval standard (94/20/EC or 55R ECE) and the maximum download, or nose weight, that it can accept. It must fit the manufacturer's approved mounting points and must not obscure the towing vehicle's number plate.
- Note the additional weight of the tow bar and trailer nose weight increases the rear axle loading of the motorhome so care should be taken that the rear axle load is not exceeded when towing.
- 8. To ensure adequate road holding, the load on the front axle, under all conditions must not be less than 40% or more than 70% of the total weight. Care must be taken when distributing loads. The loadings above are maximum loadings and must not be exceeded under any circumstances.
- # The maximum trailer weight is limited by the gross train weight which must not be exceeded. For example, if the vehicle has an automatic gear box and is at the maximum MTPLM of 3500kg, then the maximum trailer weight possible is 750kg. Reducing the weight of the vehicle by removing payload, will allow you to increase the trailer weight up to a maximum of 2000kg.

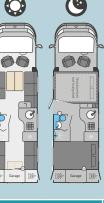
Model	540		564		574		584		594	
	Standard	Optional	Standard	Optional	Standard	Optional	Standard	Optional	Standard	Optional
Ford EcoBlue diesel engine	155 bhp	155 bhp Auto	155 bhp	155 bhp Auto	155 bhp	155 bhp Auto	155 bhp	155 bhp Auto	155 bhp	155 bhp Auto
Engine Capacity	2.0ltr		2.0ltr		2.0ltr		2.0ltr		2.0ltr	
Engine Power	155 bhp @ 3500rpm		155 bhp @ 3500rpm		155 bhp @ 3500rpm		155 bhp @ 3500rpm		155 bhp @ 3500rpm	
Engine Torque	390Nm @ 2500rpm		390Nm @ 2500rpm		390Nm @ 2500rpm		390Nm @ 2500rpm		390Nm @ 2500rpm	
Roof Profile	Low-line		Low-line		Low-line		Low-line		Low-line	
Wheel Base	3.95m / 13' 0"		3.95m / 13' 0"		4.52m / 14' 10"		4.52m / 14' 10"		4.52m / 14' 10"	
Seat Belts (inc. driver)	4		4		4		4		4	
Berths (Sleeping Positions)	4		4		6		4		4	
Overall Length	7.01m / 23′ 0″		7.22m / 23' 8"		7.73m / 25' 4"		7.85m / 25' 9"		7.85m / 25' 9"	
Overall Body Width (Mirrors folded)	2.37m / 7′ 9″		2.37m / 7' 9"		2.37m / 7' 9"		2.37m / 7' 9"		2.37m / 7' 9"	
Overall Height	2.86m / 9′ 5″		2.86m / 9' 5"		2.87m / 9' 5"		2.87m / 9' 5"		2.87m / 9' 5"	
Maximum Technical Permissible Laden Mass (A)	3500kg		3500kg		3500kg 3550kg		3500kg		3500kg	
Mass in Running Order (B)	3020kg	3050kg	3005kg Est	3035kg	3140kg Est	3170kg Est	3090kg Est	3120kg	3110kg Est	3140kg
Maximum User Payload (A-B)	480kg	450kg	495kg	465kg	360kg	380kg Est	410kg	380g	390kg	360kg
Essential Habitation Equipment	0kg		0kg		0kg		0kg		0kg	
Thermal Insulation Grade	THREE		THREE		THREE		THREE		THREE	
Recommended Maximum Trailer Weight	2000kg#	750kg#	2000kg#	750kg#	2000kg#	750kg#	2000kg#	750kg#	2000kg#	750kg#
Gross Train Weight	5500kg#	4250kg#	5500kg#	4250kg#	5500kg#	4250kg#	5500kg#	4250kg#	5500kg#	4250kg#
Bed Sizes	540		564		574		584		594	
Front Double	194cm x 165cm / 114cm / 6'4" x 5'10" / 3'9"		194cm x 132cm / 105cm / 6'4" x 4'4" / 3'5" Est		194cm x 165cm / 114cm / 6'4" x 5'10" / 3'9"		194cm x 132cm / 105cm / 6'4" x 4'4" / 3'5"		194cm x 132cm / 105cm / 6'4" x 4'4" / 3'5"	
Rear Double			188cm x 129cm / 6'2" x 4'3"		202cm x 131cm / 6'8" x 4'4"		206cm x 115cm / 6'9" x 3'9"		183cm x 143cm / 6'0" x 4'8"	
Rear Nearside Single							195cm x 78cm / 6'5" x 2'7"			
Rear Offside Single							195cm x 78cm / 6'5" x 2'7"			
Drop Down Bed	189cm x 150cm / 6'2" x 4'11" Est				189cm x 150cm / 6'2" x 4'11"					

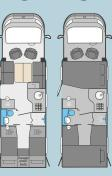
Est = Estimate

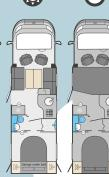
















#### Notes:

- 1. The Maximum User Payload includes:
- a. the conventional load (this is the allowance for passengers)
- b. essential habitation equipment (items and fluids required for safe and proper functioning of habitation equipment)
- c. optional equipment (items available from the manufacturer over and above the standard specification)
- d. personal effects (those items not covered by the above)
- The Mass in Running Order is the mass of the unladen vehicle including a 75kg allowance for the driver plus engine coolants and 90% of the fuel tank capacity and 1 x 6kg Calor Lite LPG cylinder.
- The MRO is calculated with the fresh water tank empty. If you travel with water in the fresh water tank then the payload will reduce accordingly.
- 4. Please take care to ensure that you have allowed for the masses of all items you intend to carry in the motorhome, e.g. passengers, optional equipment, essential habitation equipment and personal effects, such as clothing, food, pets, bicycles, sailboards, sports equipment etc.
- 5. Warning under no circumstances should the maximum technical permissible laden mass of the motorhome be exceeded.
- 6. Caution When fitting a tow bar, it must meet certain minimum requirements as specified by Type Approval Regulations. The bar will have marked on it the approval standard (94/20/EC or 55R ECE) and the maximum download, or nose weight, that it can accept. It must fit the manufacturer's approved mounting points and must not obscure the towing vehicle's number plate.
- Note the additional weight of the tow bar and trailer nose weight increases the rear axle loading of the motorhome so care should be taken that the rear axle load is not exceeded when towing.
- 8. To ensure adequate road holding, the load on the front axle, under all conditions must not be less than 40% or more than 70% of the total weight. Care must be taken when distributing loads. The loadings above are maximum loadings and must not be exceeded under any circumstances.
- # The maximum trailer weight is limited by the gross train weight which must not be exceeded. For example, if the vehicle is at the maximum MTPLM of 3700kg, then the maximum trailer weight possible is 1800kg. Reducing the weight of the vehicle by removing payload will allow you to increase the trailer weight up to a maximum of 2000kg.

Model	640		674		684		694	
	Standard	Optional	Standard	Optional	Standard	Optional	Standard	Optional
Fiat MultiJet Diesel Engine	140	140 Auto	140	140 Auto	140	140 Auto	140	140 Auto
Engine Capacity	2.2ltr		2.2ltr		2.2ltr		2.2ltr	
Engine Power	140HP @ 3500rpm		140HP @ 3500rpm		140HP @ 3500rpm		140HP @ 3500rpm	
Engine Torque	350Nm @ 1400rpm	380Nm @ 1400rpm	350Nm @ 1400rpm	380Nm @ 1400rpm	350Nm @ 1400rpm	380Nm @ 1400rpm	350Nm @ 1400rpm	380Nm @ 1400rpm
Roof Profile	Low-line		Low-line		Low-line		Low-line	
Wheel Base	4.20m / 13' 9"		4.70m / 15' 5"		4.70m / 15' 5"		4.70m / 15' 5"	
Seat Belts (inc. driver)	4		5		4		4	
Berths (Sleeping Positions)	4		6		4		4	
Overall Length	6.99m / 22' 11"		8.22m / 27' 0"		7.84m / 25' 9"		7.84m / 25' 9"	
Overall Body Width (Mirrors folded)	2.37m / 7' 9"		2.37m / 7' 9"		2.37m / 7' 9"		2.37m / 7' 9"	
Overall Height	2.86m / 9' 5"		2.86m / 9' 5" Est		2.88m / 9' 5"*		2.88m / 9' 5"	
Maximum Technical Permissible Laden Mass (A)	3500kg		4500kg		3700kg		3700kg	
Mass in Running Order (B)	3095kg	3115kg	3395kg	3415kg	3210kg	3230kg	3205kg	3225kg
Maximum User Payload (A-B)	405kg	385kg	1105kg	1085kg	490kg	470kg	495kg	475kg
Essential Habitation Equipment	0kg		0kg		0kg		0kg	
Thermal Insulation Grade	THREE		THREE		THREE		THREE	
Recommended Maximum Trailer Weight	2000kg#		2000kg#		2000kg#		2000kg#	
Gross Train Weight	5500kg#		6000kg#		5500kg#		5500kg#	
Bed Sizes	640		674		684		694	
Front Double	1.94m x 1.65m / 1.36m 6'4" x 5'10" / 4'6"		1.94m x 1.36m 6'4" x 4'6"		1.94m x 1.33m / 1.06m 6'4" x 4'4" / 3'6"		1.94m x 1.33m / 1.06m 6'4" x 4'4" / 3'6"	
Rear Double			2.02m x 1.32m / 6'8" x 4'4"		2.06m x 1.15m / 6'9" x 3'9"		1.83m x 1.43m / 6'0" x 4'8"	
Rear Nearside Single					1.95m x 0.78m / 6'5" x 2'7"			
Rear Offside Single						0.78m / x 2'7"		
Drop Down Bed	1.89m x 6'2" x	1.50m / 4'11"		1.50m / 4'11"				

Est = Estimate



At Lowdhams we understand what it takes to choose a new motorhome - it is after all, your home from home.

Since 1966 we've built our family-owned business on forging long term relationships with customers and manufacturers, being careful to offer products which will deliver functionality and value, whatever your price range.

## The Lowdhams Difference:

- A family business for over 55 years with experienced, knowledgeable staff in all departments - multiple product and service award winners
- Multipoint motorhome pre-delivery Inspection, number plate included
- Personalised handover (full working demonstration) of your new motorhome

- Overnight stay facility on collection
- Out of hours technical advice line
- Dedicated aftersales team with industryqualified technicians and NCC Approved
- Finance packages arranged (subject to status)

## All this and more with



Every customer becomes a member of our exclusive My Lowdhams Club, which opens up a range of exciting benefits including:

- Discounted Caravan Guard insurance
- Accessories and awnings discount
- Free stays on the rally field
- Exclusive shows and events
- Loyalty bonus on future purchases
- Refer a friend reward
- Free issues of MMM or Caravan Magazine
- Discount walking guides around Great Britain
- 10% discount on specialised leisure vehicle bedding
- 10% discount in Beanies coffee lounge



## www.lowdhams.com

## **Nottingham**

Lowdham Leisureworld **Gunthorpe Notts** NG14 7ES 0115 9663838

A true family run business established since Put us to the test and find out why so many customers trust Lowdhams to deliver choice. value and service.



make any representation or undertaking whatsoever on behalf of Swift.

Whilst every effort is made to ensure the information within this brochure is correct, we cannot guarantee this and it cannot be taken as a contractual document. Images a